27th March 2023

www.ereborinsights.com

NEWSLETTER

Contango Enters Into Project Finance Mandate With ING and Macquire



KFFLF: Top Winner MLRKD: Top Loser



Tin went up by 8.77% this week





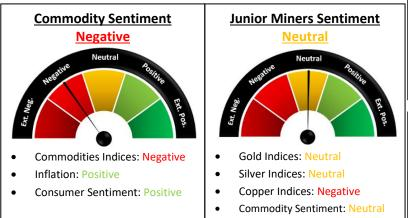
Weekly Market News

20-26 March 2023



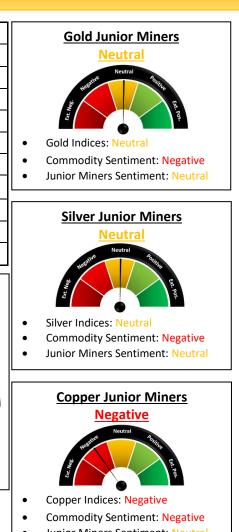
Weekly Market Overview

| Commodity | Weekly Chg. | Weekly Chg. % | Vol. | |
|-----------|-------------|---------------|-------|--|
| Gold | 7 | 0.05% | 1.55% | |
| Silver | 7 | 3.66% | 1.26% | |
| Copper | 7 | 3.56% | 0.53% | |
| Platinum | 7 | 0.67% | 1.14% | |
| Aluminium | 7 | 2.66% | 0.83% | |
| Palladium | 7 | 0.04% | 2.12% | |
| Nickel | 2 | -1.80% | 2.71% | |
| Lead | 7 | 3.26% | 0.99% | |
| Tin | 7 | 8.77% | 0.75% | |
| Zinc | 2 | -1.15% | 0.55% | |



Our barometer is a way to gauge market movements and whether security instruments are fairly priced. The theory is based on the logic that excessive negativity tends to drive down the prices, and too much positivity tends to have the opposite effect.

Our barometer is a compilation of different indicators that measure some aspect of ETF and commodities behavior. They are comprised of market momentum, price strength, and stock price breadth. It tracks how much these individual indicators deviate from their average. The weightage of each factor is subject to past behavior and market conditions.



Junior Miners Sentiment: Neutral

| <u>Top 5 7</u> | | <u>لا Top 5</u> | | |
|----------------|------------|-----------------|------------|--|
| Ticker | 1 W Chg. % | Ticker | 1 W Chg. % | |
| KFFLF | 229.00% | MLRKD | -96.24% | |
| APCDF | 200.00% | LRTNF | -93.94% | |
| CVVRF | 137.19% | GODZF | -80.09% | |
| SRCRF | 90.91% | MXTF | -76.88% | |
| ASLRF | 86.44% | VOHO | -68.13% | |

info@ereborinsights.com







Weekly Market News 20-26 March 2023

Top 5 Weekly Private Placement News

- Contango Enters Into Project Finance Mandate With ING and Macquire: Link
- Patriot Battery Metal Announces Closing of C\$50M Financing: Link
- Li-FT Closes \$35M Private Placement of Flow-Through Shares: Link
- Robex Announces Signing of \$35M Bridge Facility with Taurus: <u>Link</u>
- Collective Announces Closing of C\$30M Bought Deal Financing: Link

Find all the Private Placements and News HERE

Top Junior Mining News

- Wyloo Metals announces on-market takeover offer for Mincor Resources: Link
- Sierra Madre Receives Mexican Antitrust Approval For La Guitarra Acquisition: Link
- Mexican F.E.C.C. Approves Pan American Silver's Arrangement with Yamana and Agnico Eagle: Link

Opinions and Insights

- Gold Weekly Price Forecast: Link
- Silver Weekly Price Forecast: Link
- Commodity Weekly: Bullish gold argument continues to strengthen: <u>Link</u>
- Macro & Markets: From inflation to financial stability... and back again?: Link
- Silver: This Giant Bull Flag Will Be Fuel For The Big Explosion Of 2023: Link
- Fed's Preferred Inflation Gauge Seen Staying Elevated: Eco Week: Link
- Goldman Sachs sees gold rallying: Link
- Is A Global Tin Shortage Looming?: Link
- Is Copper on track for a massive rally?: Link
- US Banks: The good and the bad: Link
- What Mattered This Week? Banks Seek Help from the Fed: Link
- Fed's Bullard Lifts His 2023 Rate Forecast: Link
- Growth In Real Money Supply is What is Importantfor Taming Inflation: Link

High Impact Calendar (GMT +1:00)

| GMT +00:00 | | High Impact Expected News | | |
|------------|---------|-----------------------------|----------|----------|
| Date | Time | Announcement | Previous | Forecast |
| 28-Mar | 3:00 PM | US CB Consumer Confidence | 102.9 | 101 |
| 30-Mar | 1:30 PM | US Final GDP q/q | 2.7% | 2.7% |
| 30-Mar | 1:30 PM | US Unemployment Claims | 191K | 195K |
| 31-Mar | 1:30 PM | US Core PCE Price Index m/m | 0.6% | 0.4% |





26 Deals

<u>>\$270.1M</u>

in () y









Weekly Market News

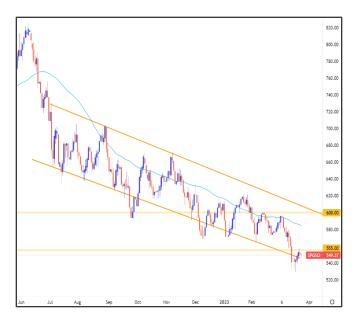
20-26 March 2023



Erebor Technicals

GDXJ

SPGSCI



Comments:

SPGSCI is following a descending channel since Jun 2022. This week the Index increased a bit, all the way up to the crucial area of 555.0 where it started finding some resistance and eventually closed at the price of 549.37. Commodities index is still moving in the channel, following a down trend with the price finding resistance from the crucial area of 555.0.

Comments:

GDXJ moving in a bullish trend since September 2022. However, the ETF has lost a lot of ground since February, which it has start gaining back recently with the price closing this week at 37.89. Gold Junior Miners found some support from the 50DMA. Looks like GDXJ is trying to break through the area between 35.0 and 37.5, and with all the recent turbulence in the economic and banking system can help push Gold up again as safer investment choice.

Contemporation in the second s









Weekly Market News

20-26 March 2023





COPX:



<u>Comments</u>:

SILJ is moving in a bullish trend since October 2022. However, the ETF has lost a lot of

ground since February, which it has start gaining back recently with the price closing this week at 10.50.

Silver Junior Miners found some resistance this week from the 50DMA. Looks like all the recent turbulence in the economic and banking system can help push Silver up again as safer investment choice.

Comments:

COPX is moving in a bullish trend since November 2022. However, the ETF has lost a lot of ground since February. This week it managed to gain back some its lost ground with the price closing at 36.50. Copper Miners price found some support from the crucial level of 35.50 this week. Looks like Copper Miners price is trying to break through the area between 35.50 and 38.00.

Disclaimer

The information in this report is provided by <u>www.ereborinsights.com</u> solely for informational purposes and should not be regarded as a recommendation to buy, sell or otherwise deal in any particular investment. The opinions expressed in this report are the opinions of the author and the information provided is drawn from sources believed to be reliable, but the accuracy or completeness of the information is not guaranteed, nor in providing it does Erebor Insights or persons assume any responsibility or liability whatsoever. The commentary is not to be construed as an offer to sell or a solicitation of an offer to buy any securities. Erebor Insights accepts no liability whatsoever for any loss arising from any use or reliance on this commentary or any of the information contained herein.

Also note that as markets change continuously, previously published information and data may not be current and should not be relied upon, and there may be delays, omissions, or inaccuracies in such information. Erebor Insights believes that all information contained in this report was correct at the time of going to press. However, they cannot accept liability for any errors

This information is distributed electronically through email. Should you wish to no longer receive electronic communications from us, please contact info@ereborinsights.com and indicate in the subject line your full name and/or corporate entity name and that you wish to unsubscribe from receiving this electronic communication.







